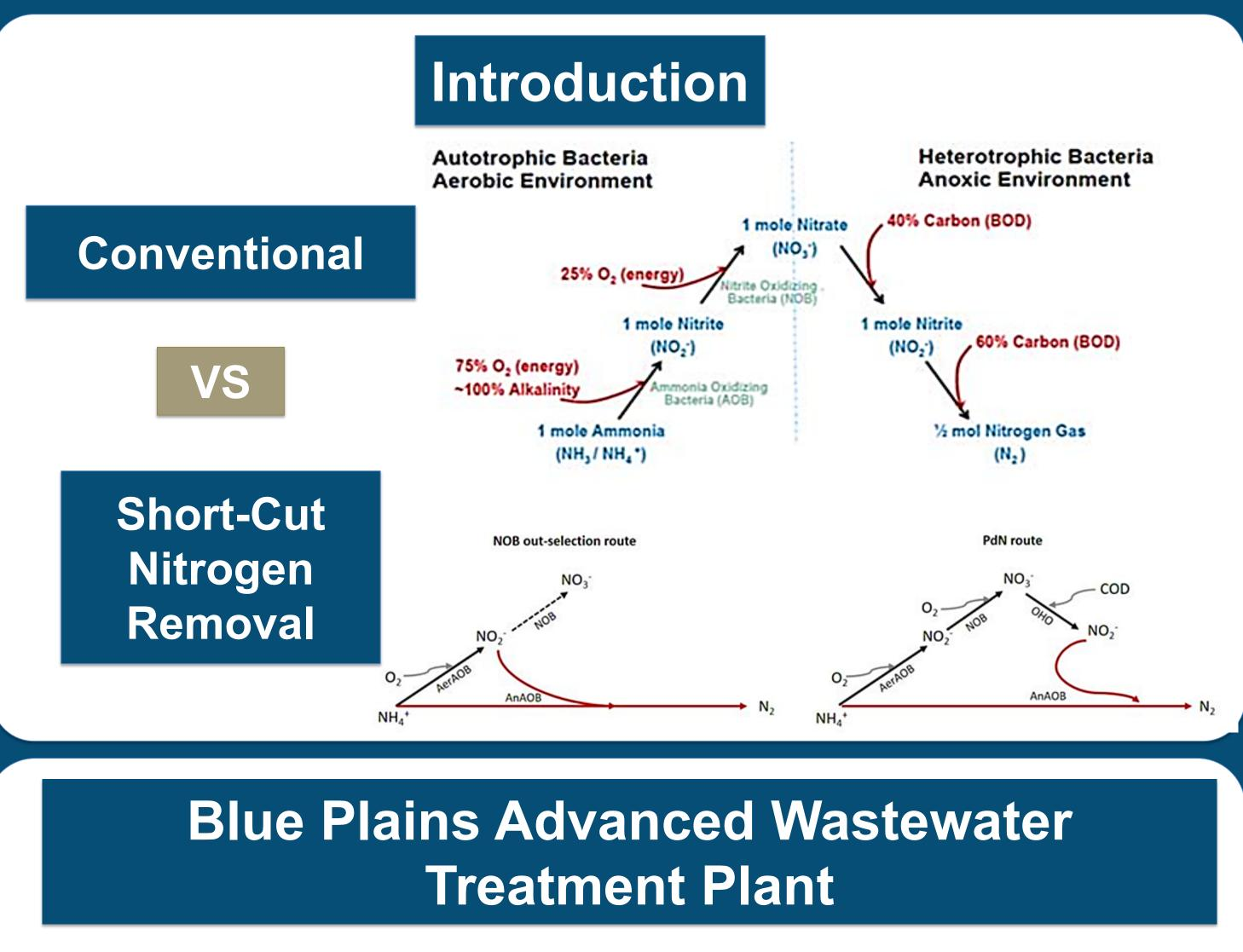
THE GEORGE WASHINGTON UNIVERSITY WASHINGTON, DC





□1400 MLD plant

□Stringent limits: TN < 3.8 mg TN/LTP < 0.18 mg P/L

Conventional BNR system

Costs per year:

\$8M for methanol dosing

\$1.5M for aeration

\$0.6M on alkalinity



Hurdles to full-scale mainstream deammonification

- Challenge and unreliability of NOB out-selection due to system and seasonal dynamics.
- Capital investment requirements because of the limitation of existing infrastructure.
- Risk of implementation and violation of effluent limits, especially with significant reliance on anoxic ammonium oxidixing bacteria (AnAOB) contribution.


Demonstration of practical mainstream deammonification schemes balancing treatment efficiency with complexity and cost Mojolaoluwa Ladipo-Obasa, Huu Hynh, Nicole Forney, Hange Chen, Rumana Riffat and Haydee De Clippeleir

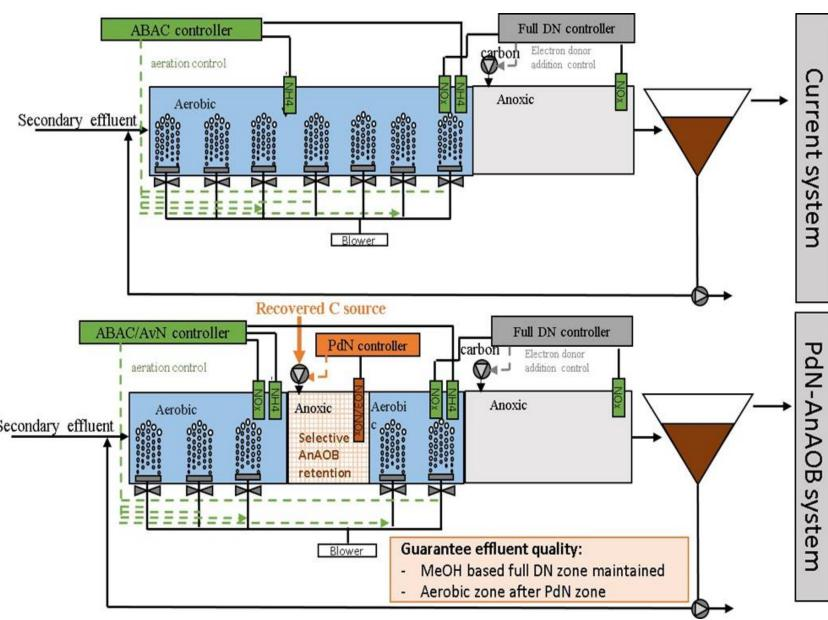
Department of Civil and Environmental Engineering

Objectives

- Develop novel and risk adverse concepts to boost full scale adoption of PdN-AnAOB mainstream deammonification.
- Assess the impact of the combination of different aeration modes and partial denitrification on nitrogen removal treatment.
- 3. Analyze the operational cost savings when incorporating partial denitrification with anammox in Blue Plains Advanced wastewater treatment plant

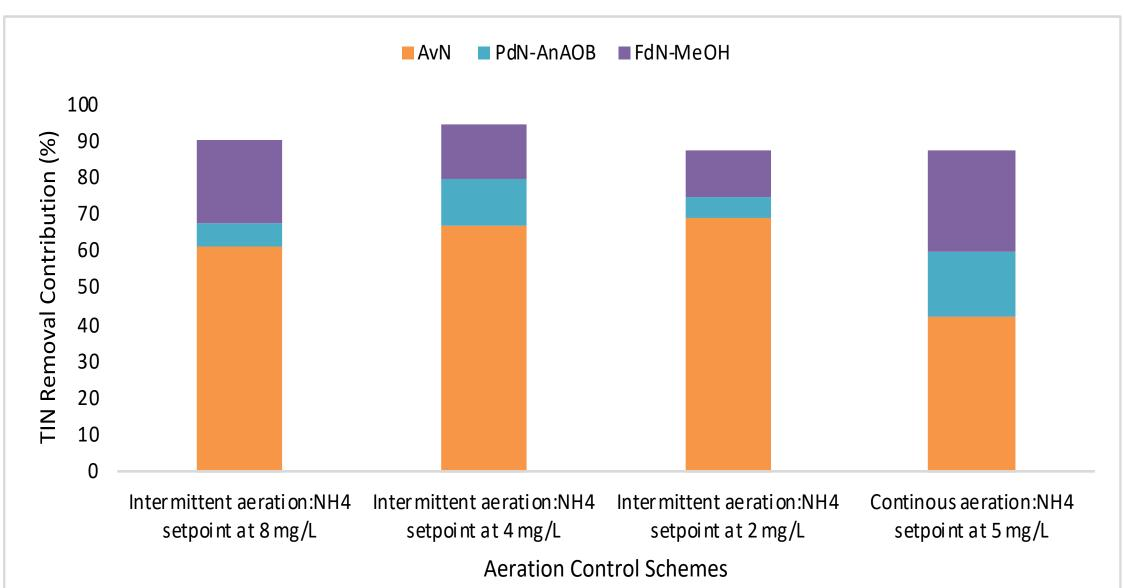
Materials and Methods





Aerobic DO concentration: $1.5 \text{ mg O}_2/L$ Anoxic DO concentration: $0 \text{ mg O}_2/L$ DO concentration varying between $0.1-3 \text{ mg O}_2/L$

Total nitrogen removal contributions for intermittent and continuous aeration



Cost comparison coupled with AnAOB contribution for 4 different scenarios

	Scenario A	Scenario B	Scenario C	Scenario D	Scenario E
Configuration					
Aeration control	Continuous	Continuous	Continuous	Intermittent	Intermitten
PdN-AnAOB	No	No	Yes	No	Yes
Full DN with MeOH	Yes	Yes	Yes	Yes	Yes
Concentration profiles					
Influent (mg TIN/L)	30	30	30	30	30
Effluent (mg TIN/L)	2.5	2.5	2.5	2.5	2.5
Ammonium at end of aeration zone (mg N/L)	0	5	5	5	5
NO3 concentration into PdN zone (mg N/L)	-	11.8	11.8	4	4
Amount of NO3 to be removed with MeOH	30	15.8	9.2	8	4.4
TIN removal contributions					
AvN control based on ww carbon (%)	0	44	44	70	70
PdN-AnAOB (%)	0	0	22	0	12
FdN with MeOH (%)	100	48	26	22	10
MeOH needs					
g MeOH-COD added per g TIN removed	3.60	1.87	1.01	0.85	0.38
Conclusions					

treatment and cost efficiency.

Results

- □ Fail safe implementation of mainstream deammonification is crucial for meeting effluent permit limits.
- □ Improved aeration control (intermittent) leads to greater
- □ PdN-AnAOB application in conjunction leads to **74%** reduction in MeOH cost, similar to an application of solely intermittent and full denitrification with MeOH.

